Californians and Their Economic Well-Being

November 10, 2022

Mark Baldassare, Dean Bonner, Rachel Lawler, Deja Thomas



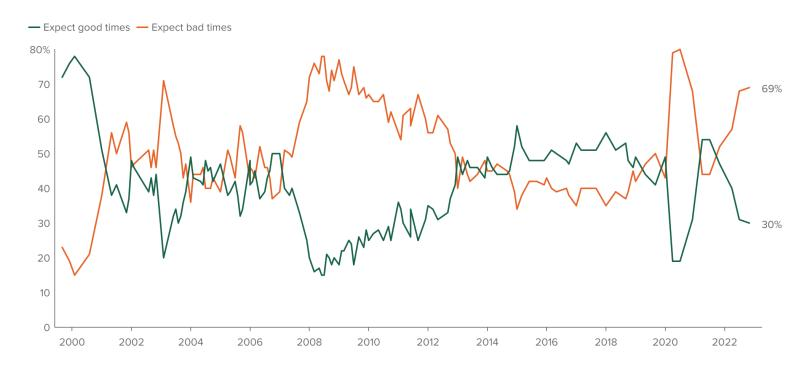
Supported with funding from the James Irvine Foundation



Californians and Their Economic Well-Being

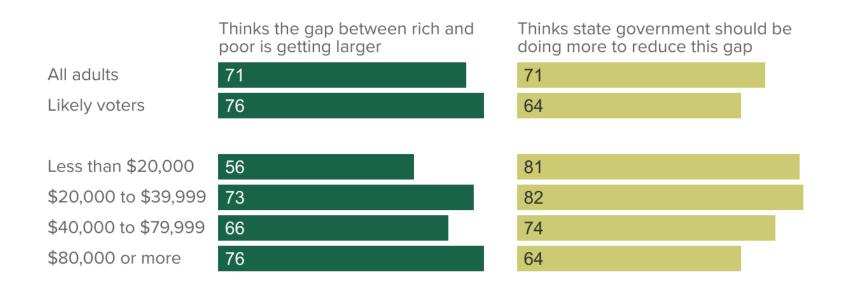
- PPIC's 3rd annual survey on the economic well-being of Californians
- Includes oversample of Californians with incomes less than \$40,000
- Conducted online, October 7–21, 2022, using Ipsos KnowledgePanel
 - 2,307 adults, ± 3.3% margin of error
 - 1,342 likely voters, ± 4.3% margin of error
 - 1,036 lower-income Californians, ± 5.2% margin of error

After receding in 2021, economic pessimism has returned



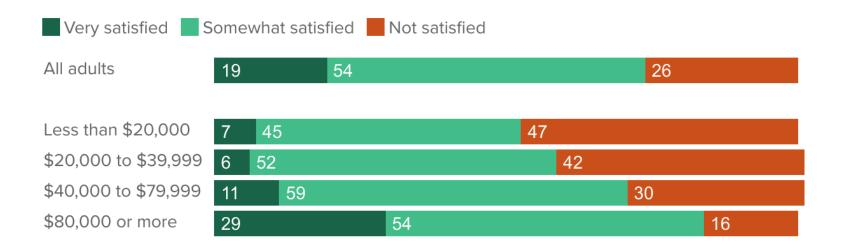


Most Californians think the gap between the rich and the poor is getting larger



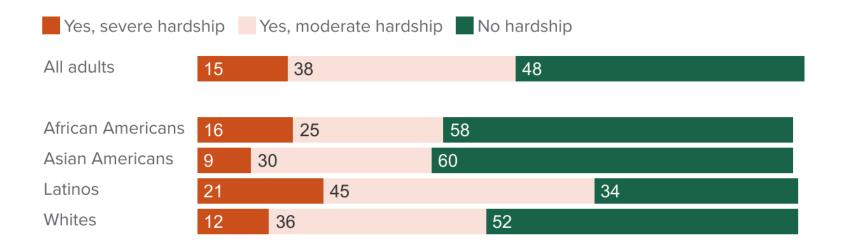


Most Californians are satisfied with their financial situation



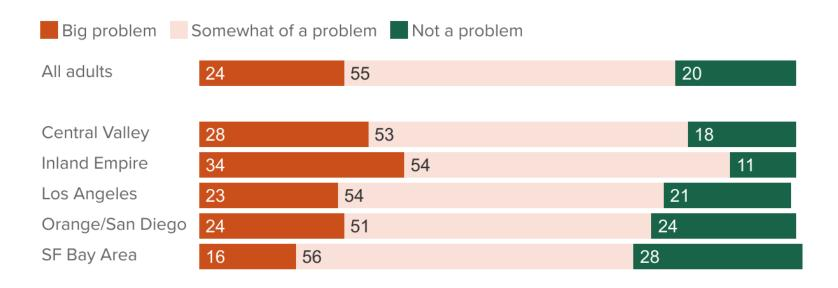


The cost of gas and other transportation is affecting many Californians





Most Californians view the availability of well-paying jobs as a problem





The lack of well-paying jobs has made some Californians consider moving

	Yes, elsewhere in California	Yes, outside of California	No
All adults	5	23	71
Democrats	7	12	80
Republicans	6	36	58
Independents	3	25	72
Less than \$20,000	10	24	65
\$20,000 to \$39,999	5	27	65
\$40,000 to \$79,999	7	23	70
\$80,000 or more	3	21	75



Majorities of adults have driven less due to the cost of gas

% happened to me or someone in my household

	Driven less	Cut back on food	Put off doctor visit	Unable to pay monthly bill	Difficulty paying rent or mortgage
All adults	57	33	21	20	18
African Americans	45	31	21	26	19
Asian Americans	56	31	15	13	14
Latinos	66	41	30	31	25
Whites	52	30	17	13	14



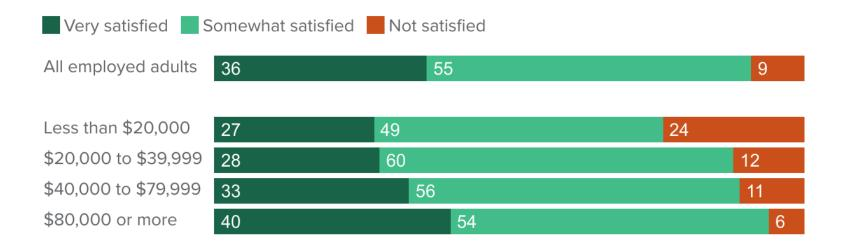
The cost of gasoline has been on Californians' minds—especially those with lower incomes

% worry every day or almost every day

	Cost of gasoline and other transportation	Cost of housing for you and your family	Cost of health care for you and your family
All adults	43	28	21
Less than \$20,000	52	43	29
\$20,000 to \$39,999	50	41	30
\$40,000 to \$79,999	48	32	28
\$80,000 or more	36	18	13



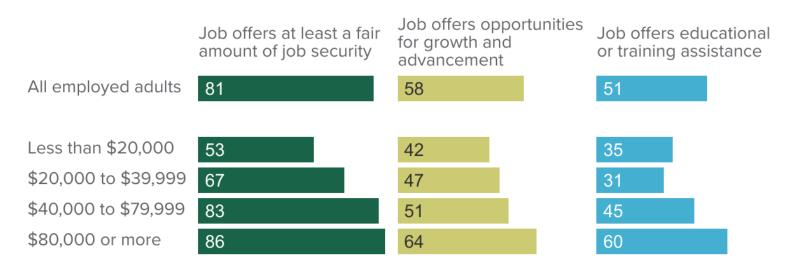
Most employed adults are at least somewhat satisfied with their job





Lower-income Californians are less likely to have job security and opportunities for advancement

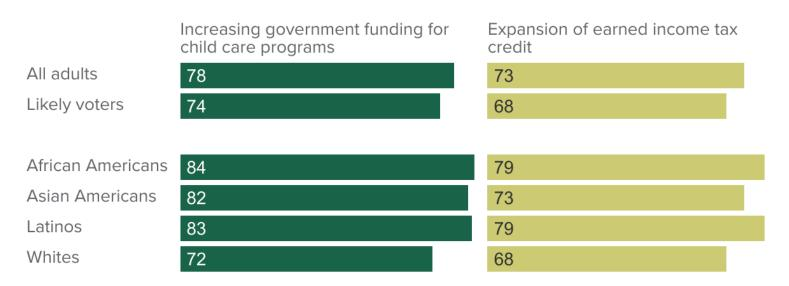
% yes





Overwhelming support to expand funding for child care and the earned income tax credit

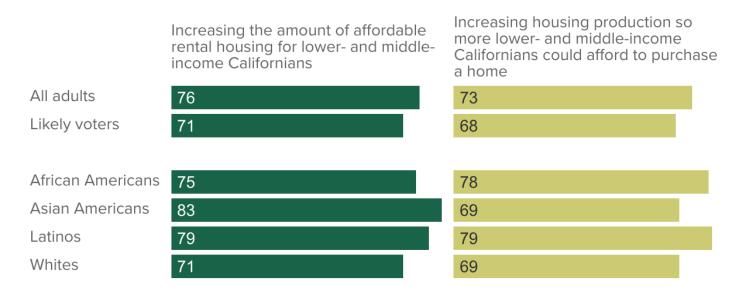
% favor





Overwhelming support for government policies to make housing more accessible and affordable

% favor





Other topics

- Approval of the governor's and the legislature's handling of jobs and the economy
- Perspectives on working from home and preferences for next year
- Race relations and their impact on economic inequality
- Perceptions of the citizens' initiative process



Notes on the use of these slides

These slides were created to accompany a presentation. They do not include full documentation of sources, data samples, methods, and interpretations. To avoid misinterpretations, please contact:

Dean Bonner (bonner@ppic.org; 415-291-4497)

Thank you for your interest in this work

